### **Executive Summary** | June 2017

## **The Justice Gap**: Measuring the Unmet Civil Legal Needs of Low-income Americans


The Legal Services Corporation (LSC) contracted with NORC at the University of Chicago to help measure the justice gap among low-income Americans in 2017. LSC defines the justice gap as the difference between the civil legal needs of low-income Americans and the resources available to meet those needs. NORC conducted a survey of approximately 2,000 adults living in households at or below 125% of the Federal Poverty Level (FPL) using its nationally representative, probability-based AmeriSpeak® Panel. This report presents findings based on this survey and additional data LSC collected from the legal aid organizations it funds.


86% of the civil legal problems reported by low-income Americans in the past year received inadequate or no legal help.


In the past year, 71% of low-income households experienced at least one civil legal problem, including problems with domestic violence, veterans' benefits, disability access, housing conditions, and health care.

In 2017, low-income Americans will approach LSC-funded legal aid organizations for support with an estimated 1.7 million problems. They will receive only limited or no legal help for more than half of these problems because of a lack of resources.

More than 60 million Americans have family incomes at or below 125% of FPL, including:









Data Source: U.S. Bureau of the Census, American Community Survey, 2015 1-year estimates



#### **Key Findings: Experience with Civil Legal Problems**

Data Source: 2017 Justice Gap Measurement Survey

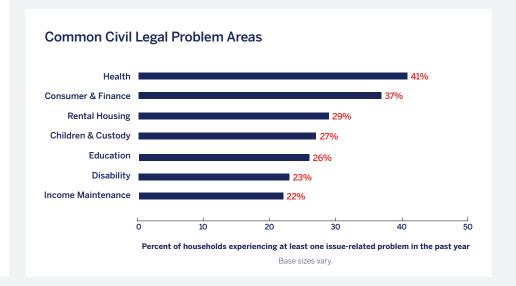


**71%** of low-income households have experienced a civil legal problem in the past year.

The rate is even higher for some: households with survivors of domestic violence or sexual assault (97%), with parents/guardians of kids under 18 (80%), and with disabled persons (80%).

1 in 4 low-income households has experienced 6+ civil legal problems in the past year, including 67% of households with survivors of domestic violence or sexual assault. **7 in 10** low-income Americans with recent personal experience of a civil legal problem **say a problem has significantly affected their lives**.

**71%** of households with **veterans or other military personnel** have experienced a civil legal problem in the past year. They face the same types of problems as others, but **13%** also report problems specific to veterans.



#### **Key Findings: Seeking Legal Help**

Data Source: 2017 Justice Gap Measurement Survey



Low-income Americans seek professional legal help for only 20% of the civil legal problems they face.

## Top reasons for not seeking professional legal help are:

- · Deciding to deal with a problem on one's own
- · Not knowing where to look for help or what resources might exist
- · Not being sure whether their problem is "legal"

Low-income Americans are most likely to seek professional legal help on problems that are more obviously "legal," like custody issues and wills/estates.



#### **Key Findings: Reports from the Field**

Data Source: LSC 2017 Intake Census and LSC 2016 Grantee Activity Reports



The 133 LSC-funded legal aid organizations across the United States, Puerto Rico, and territories will serve an estimated  $\frac{1}{1}$  million low-income Americans in 2017, but will be able to fully address the civil legal needs of only about half of them.

Among the low-income Americans receiving help from LSC-funded legal aid organizations, the top three types of civil legal problems relate to family, housing, and income maintenance.

In 2017, low-income Americans will **receive limited or no legal help** for an estimated  $1.1\,$  million eligible problems after seeking help from LSC-funded legal aid organizations.

A lack of available resources accounts for the vast majority (85% - 97%) of civil legal problems that LSC-funded organizations do not fully address.

#### **Special Focus**

The Special Focus section of this report presents key findings for several groups of interest.

### Seniors

56% of seniors' households had at least 1 civil legal problem in past year.

# 65+

#### **Rural Residents**

75% of households in rural areas had at least 1 civil legal problem in past year.



#### Veterans

71% of households with veterans or other military personnel had at least 1 civil legal problem in past year.



## Persons with Disabilities

80% of households with persons with disabilities had at least 1 civil legal problem in past year.



#### Parents of Children under 18

80% of households with parents or guardians of minor children had at least 1 civil legal problem in past year.



#### Survivors of Domestic Violence or Sexual Assault

97% of households with survivors of domestic violence or sexual assault had at least 1 civil legal problem in past year in addition to domestic violence or sexual assault.







#### **Board of Directors**

John G. Levi

Chairman

#### Martha Minow

Vice Chair

Robert J. Grey Jr.

Harry J.F. Korrell III

Victor B. Maddox

Laurie Mikva

Fr. Pius Pietrzyk, O.P.

Julie A. Reiskin

Gloria Valencia-Weber

#### Officers

#### James J. Sandman

President

#### Carol A. Bergman

Vice President for Government Relations and Public Affairs

#### **Ronald Flagg**

General Counsel, Corporate Secretary and Vice President for Legal Affairs

#### Lynn A. Jennings

Vice President for Grants Management

#### David L. Richardson

Treasurer and Comptroller

#### For more information

Carl Rauscher, Director of Communications and Media Relations Legal Services Corporation 3333 K Street NW, Washington, DC 20007 202.295.1615 www.lsc.gov

#### Follow LSC @

Like us on Facebook at facebook.com/LegalServicesCorporation

Follow us on Twitter at twitter.com/LSCtweets

View us on Vimeo at vimeo.com/user10746153

and on YouTube at youtube.com/user/LegalServicesCorp